Keysight U4431A

MIPI™ M-PHY Protocol Analyzer

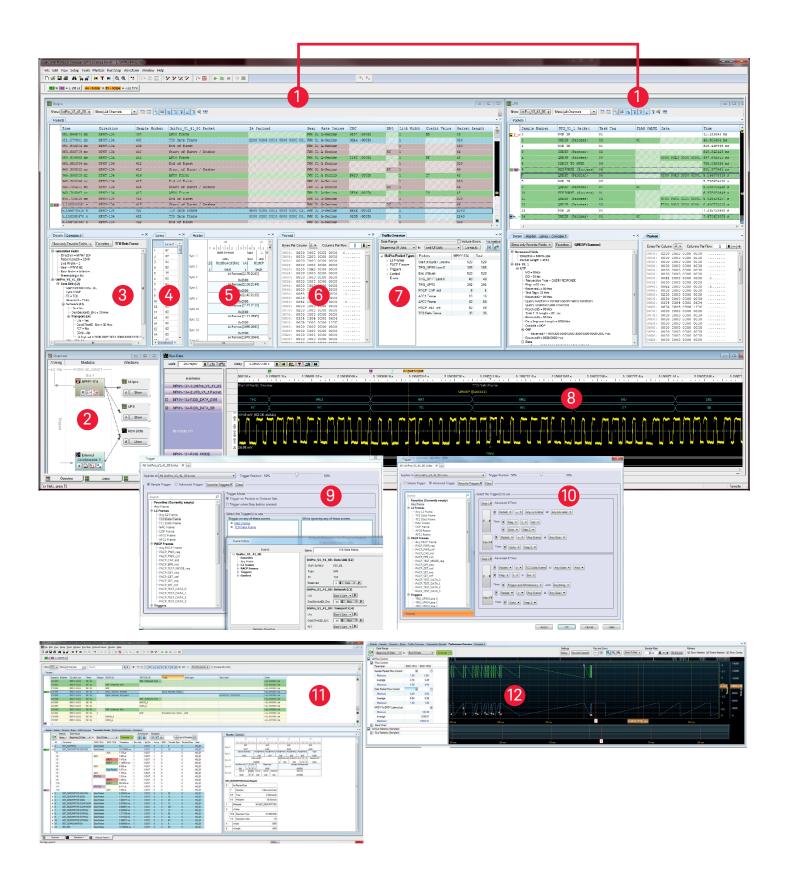
Deep insight to help you win the race to M-PHY

Data Sheet





Accelerate M-PHY Products with Deep Insight Across your Entire Design



Accelerate M-PHY Products with Deep Insight Across your Entire Design (Continued)

- 1. Link multiple windows together or track correlated events with markers
- 2. Any number of filters and views can be applied. Organize them easily in the overview GUI
- 3. Peel-off tabs let you isolate packet details
- Lanes
- 5. Headers
- 6. Payload
- 7. Get the "big picture" with the Overview tab
- 8. Raw Mode lets you see the "why" behind your protocol. Integrate with any Infiniium oscilloscope
- 9. Quickly customize simple drag-and-drop trigger macros
- 10. Use advanced if-then-else triggers to branch in any direction to up to eight different conditions. Add counters, timers, and flags for even more control
- 11. Transaction decode shows what packets mean at the application layer. Track bus events from waveforms to bytes to packets to transactions
- 12. Performance overview gives you insight into trending system behavior like bandwidth, credit values, and link utilization

Key features:

- Track multiple M-PHY busses from the PHY to the Application layer
- Up to HS Gear 3 data rates
- Up to 16 GB trace depth
- Up to 4 data lanes
- Raw Mode 8 b/10 b data views
- N-way trigger branching
- Performance analysis view for optimizing designs
- Transaction level decode view for insight from signals to the application layer
- Packet generation option for conformance and compliance testing of UniPro and UFS

Target users: Designers and validators of

- M-PHY
- IP
- Application processors
- Memory/chipsets
- Mobile devices
- Mobile embedded systems

Broad and deep insight into your mobile computing designs.

Time correlate multiple busses and views. Up to 5 modules (M-PHY, D-PHY, PCI, DDR, and high-speed logic,) can be integrated in one mainframe, and multiple frames can be connected for even greater flexibility. Modules and protocols can be correlated and cross-triggered. This makes it easy to see how different parts of your design interact. Link multiple windows together (6) or track correlated events with up over 1,000 user-defined markers.

Customize your display in seconds. Isolate any packet's header (5), or data as a packet payload (6) or individual lanes (4) with "peel off" tabs. Adjust data columns just like you would in a spreadsheet – drag and drop columns, double click dividers to resize, right-click to add/delete content.

Raw Mode (8) lets you see the "why" behind your protocol. Raw 8b/10b data that is acquired by the analyzer can be displayed as a time-correlated waveform view. Look even deeper by adding time-correlated traces from your Infiniium oscilloscope.

Get the "big picture" with analysis tools. The Overview tab (7) generates a count of the various types of traffic in any period of time, including errors; then step through each occurrence with embedded navigation tools. Use global markers to make time and occurrence measurements across all display views.

The Transaction Decoder converts MIPI packets into the high-level application traffic they transport. This makes it easier to understand traffic flow in context. The Performance Overview tab (12) lets you see the long-term trends of key performance parameters like flow control and up/down data rates and bus utilization. Both tabs are fully integrated with other views with markers and window lock stepping.

Want to try out the UI? Download a copy of the interface at www.keysight.com/find/la-sw-download, and load the built-in demo files.

Accelerate M-PHY Products with Deep Insight Across your Entire Design (Continued)

Isolate events with protocol-aware triggers.

Simple drag-and-drop trigger macros can be quickly customized by clicking on the blue hyperlink. Or choose advanced if-then-else triggers to branch in any direction to up to 8 different conditions, and add a variety of qualifying conditions.

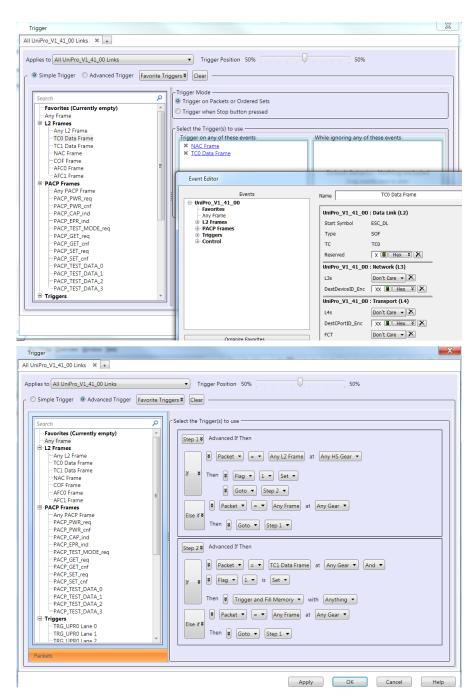
Trigger on packet types, PHY and stack errors, payload data (up to 32 bytes), flags, counters, and time delays. You can also specify speed, transmission type, and link state.

Probing that leverages Keysight's highspeed oscilloscope and high-speed logic analysis technologies.

The U4433A high-Z MIPI M-PHY differential probe connects to Keysight's 12 GHz ZIF tips to ensure a flexible, yet non-intrusive connection. U4433A is the recommended probe for most applications.


The U4432A is an impedance-matched SMA probe for use with the packet generator option (613). It is not intended for mid-bus probing.

However, the N4230A breakout board can be used to give U4432A the impedance characteristics of the U4433A flying probe. As a result, you can connect your host and device boards with SMA cables, and they do not require a solder-in connection. Please refer to the U4431A Hardware and Probing guide (publication number U4431-97001) for proper use and topography.









U4432A SMA probe

U4433A differential probe

N4230A SMA breakout board for U4432A

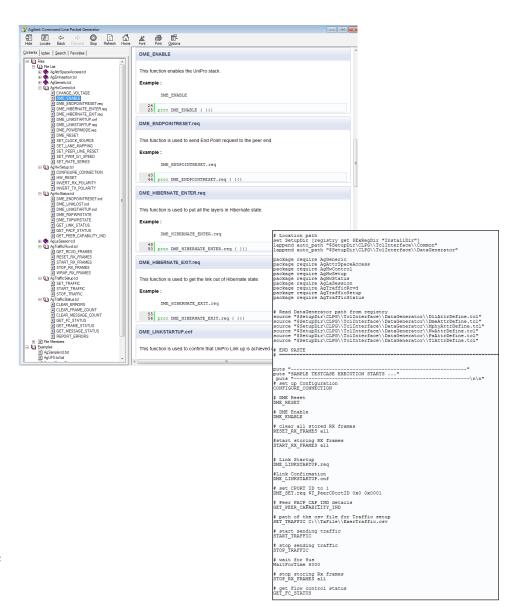
Packet Generator (Option 603) and Conformance Testing for UFS/UniPro

The U4431A MIPI M-PHY analyzer also offers an optional packet generator (Option 603). This option allows the analyzer to emulate host system behavior while interacting with a UFS/UniPro device. The packet generator can bring up the UFS link, configure the device, and make read/write requests to the device. This makes it possible to test UFS conformance under a variety of conditions.

The analyzer can also capture the traffic sent to the target system, as well as all responses from the device – and can trigger on these responses. In this manner, Option 603 allows the analyzer to act as either a bi-directional mid-bus analyzer (Option 602) or as a packet generator + 1½ direction analyzer (packets-only capture in Tx direction + full analyzer features in Rx direction).

The packet generator is controlled at the command line and includes a library of functions and test scripts that can be customized by the user.

This packet generator is compatible with Protocol Insight's UFS20COMP Test Executive™ for UFS and UNI16COMP Test Executive™ for UniPro. These software packages automate hundreds of test specification cases and can be expanded and customized for user-specific requirements. You can learn more at www.protocolinsight.com.





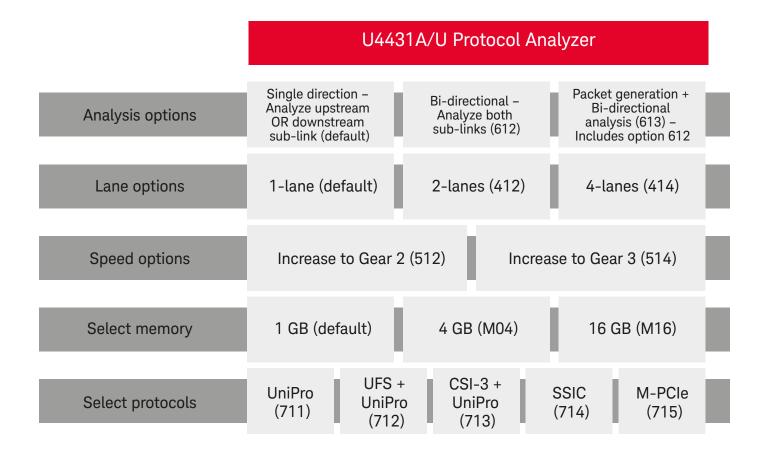
Keysight U4431A – Performance Characteristics

Electrical	
Minimum Vdiff	100 mV
Input impedance (DC)	100 mV
·	700 0 turisal
 U4433A probe + N5246A ZIF tips 	700 Ω, typical
- U4432A SMA harness	128 Ω, typical
Topological	
Lane width	Up to 4 with option 414. Analyze 1, 2, 3, or 4-lane systems
Clocking architecture	Type I
Analysis direction	Processor-peripheral or peripheral-processor (Both directions with option 612)
Lane remapping	User-selectable
Lane polarity	User-selectable
Multiple blade support	Up to 5 time-correlated blades in one frame (configured as up to 3 separate busses), multiple frames can be correlated
Performance	
HS Modes supported	G1 to G3
PWM Modes supported	GO to G7 (subject to limitations of individual protocol)
Rate Series supported (HS and PWM)	A and B
Symbol lock time (subject to protocol spec limit)	
- HS-G1	1 symbol, typical
- HS-G2, HS-G3	< 128 symbols
Auto speed detection and tracking	Supported (with no RSE-PO-TX support)
Memory	User allocated (shared among analyzer and raw mode)
Standard	1 GB
Option M04	4 GB
Option M16	16 GB
Data views	
Protocol version support	
– UniPro	Unified Protocol (UniPro) 1.60
- UFS	Universal Flash Storage (UFS) 2.0 (JESD220B)
 Physical Layer 	M-PHY 3.0
- CSI-3	Camera Serial Interface 3, 1.1
- SSIC	Super Speed Inter-Chip (Inter-Chip Supplement to the USB Revision 3.0 Specification)
- M-PCle	ECR to PCIe Specification 3.0, May 2013
 Protocol views 	Packets, header, lanes, payload, and traffic overview
 Packet hierarchy views 	Data, Link, Network, Transport, Protocol
Protocol details	Speed, CRC, direction, errors
Wavefom view	Yes, raw 8 b and 10 b data
Listing data view	Yes
Correlation markers	> 1,000 user-defined
Marker measurements	Yes, user-defined time and count measurements
Window correlation lock	Yes, user-defined
Triggering	100, 3001 40111104
Trigger on protocol commands	Yes, with > 50 macros
Simple trigger	Drag and drop
Advanced trigger	
- Sequence levels	Up to 8
Logical branching	N-way
 Advanced trigger events 	Timer, counter with timeout, flags, AND/OR
Protocol triggers	Souther that amount, hago, had for
Trigger on protocol patterns	Yes
– Ingger on protocol patterns– Protocol pattern customization	Yes, with bit-level editing
Protocol pattern customization Payload pattern matcher	
	Up to 8 4-byte patterns
- Transmission type (HS/PWM)	Yes
Specific transmission speed Link state	Yes
 Link state 	Yes

Keysight U4431A – Performance Characteristics (Continued)

Triggering (continued)			
Real-time error detection			
- 8 b/10 b	Yes		
Disparity	Yes		
- CRC	CRC32,16,5		
- Flow control	Yes		
Analysis	163		
LED indicators	Sub-link state and lane width		
Traffic overview	Packet count with occurrence navigation		
Filters	User-defined packet and error filters		
Search			
Command Line Packet Generator	User-defined packet and error search		
Protocol version support	11 '6' D		
– UniPro	Unified Protocol (UniPro™) 1.60		
- UFS	Universal Flash Storage (UFS) 2.0 (JESD220B)		
 Physical Layer 	M-PHY 3.0		
HS modes supported	G1 to G3		
PWM data rates (Series A and B), Mbps			
- G0	0.9, 1.1		
- G1	5.2, 6.1		
- G2	10.4, 12.1		
- G3	20.8, 24.3		
- G4	41.6,48.6		
- G5	83.2, 97.2		
- G6	166, 194		
– G7	499,583		
Symbol lock time	·		
- HS-G1	1 symbol, typical		
- HS-G2, HS-G3	< 128 symbols		
Link width	1, 2, 3, or 4 links per sub-link		
Link mapping	Manual width, static mapping		
Traffic class	TCO		
Preemption support	Not supported		
CPort support	1		
Automatic flow control	Not supported		
Endpoint support	Host only		
Timing control	Fixed prepare, sync, and sleep/stall idle time. User	dofined idle hetween packets	
Voltage control	LA/HA only	-defined late between packets	
Error insertion	LA/ NA UNITY		
- M-PHY	0h/10h diaparity		
	8b/10b, disparity		
UniProUFS	CRC, incorrect reserved bits		
	User-defined payload via TCL script		
User interface	User-defined TCL scripts with function library		
Environmental specifications	CICDD 11 /FNFF001	Crayo 1 Class A	
Radiated emissions (RE)	CISPR 11/EN55001	Group 1 Class A	
Radiated immunity (RI)	EN/IEC 61000-4-3 frequency range @ V/m	80 MHz to 2 GHz @ 3 V/m; 2 GHz to 2.7 GHz @1 V/m	
Electrostatic discharge	(EN/IEC 61000-4-2)+ discharge air/contact (kV)	8/4	
Operating temperature	Operating range: Min-max (°C)	+5 to +40	
Storage temperature	Storage range: Non-operating min-max (°C)	-40 to +70	
Operating humidity	Max % RH @ temperature °C	80 @ 40	
Storage humidity	Max % RH @ temperature °C	90 @ 65	
Random vibration, Operating	5 to 500 Hz random, Grms	0.21	
Random vibration, Survival	5 to 500 Hz random, Grms	2.09	
Half sine shock	2 mS half sine delta velocity m/sec (in/sec)	1.6 (60)	
Trapezoidal shock	24 mS trapezoidal delta velocity m/sec (in/sec)	8.00 (315)	
Operating altitude	Kilo feet/kilo meters	10/3.1	
Storage altitude	Non-operating (kilo feet/kilo meters)	15/4.6	
Operating magnetic field immunity	A/m rms	30	
Safety	IEC 61010-1 (3rd edition)	Single fault condition	
	.23 31010 1 (010 001001)	og.c radic condition	

Module Configuration



Chassis and Probing Configuration

Chassis options	
M9502A	2-slots
M9505A	5-slots
M9502A-020	USB 2.0 host connection for either chassis
M9505A-020	Lower-speed alternative to PC control options, not recommended for > 1 GB memory
PC control options	
M9536A	Embedded PC module (no cables or adapters needed)
Connecting via PCIe to a desktop PC	
M9048A	PCIe desktop adapter
Y1202A	PCIe cable (x8 to x8)
Connecting via PCIe to a laptop PC	
M9045A	ExpressCard adapter
Y1200B	PCIe cable (x4 to x8)
Analyzer probes	
U4432A	SMA cable, MIPI, M-PHY (one probe for each sub-link (analyzer))
U4433A 1	Probe, ZIF flying leads, MIPI M-PHY (one probe for each sub-link (analyzer))
N5426A	ZIF tip for U4433A, 12 GHz InfiniiMax – Kit of 10
N4230A	SMA breakout board for U4432A

^{1.} Recommended probe for most cases.

myKeysight

myKeysight

www.keysight.com/find/mykeysight

A personalized view into the information most relevant to you.

www.axiestandard.org



AdvancedTCA® Extensions for Instrumentation and Test (AXIe) is an open standard that extends the AdvancedTCA for general purpose and semiconductor test. Keysight is a founding member of the AXIe consortium. ATCA®, AdvancedTCA®, and the ATCA logo are registered US trademarks of the PCI Industrial Computer Manufacturers Group.

Three-Year Warranty



www.keysight.com/find/ThreeYearWarranty

Keysight's commitment to superior product quality and lower total cost of ownership. The only test and measurement company with three-year warranty standard on all instruments, worldwide.

Keysight Assurance Plans



Up to five years of protection and no budgetary surprises to ensure your instruments are operating to specification so you can rely on accurate measurements.

www.keysight.com/go/quality



Keysight Technologies, Inc. DEKRA Certified ISO 9001:2008 Quality Management System

Keysight Channel Partners

www.keysight.com/find/channelpartners

Get the best of both worlds: Keysight's measurement expertise and product breadth, combined with channel partner convenience.

www.keysight.com/find/mphy_analyzer

For more information on Keysight Technologies' products, applications or services, please contact your local Keysight office. The complete list is available at: www.keysight.com/find/contactus

Americas

Canada	(877) 894 4414
Brazil	55 11 3351 7010
Mexico	001 800 254 2440
United States	(800) 829 4444

Asia Pacific

Australia	1 800 629 485
China	800 810 0189
Hong Kong	800 938 693
India	1 800 112 929
Japan	0120 (421) 345
Korea	080 769 0800
Malaysia	1 800 888 848
Singapore	1 800 375 8100
Taiwan	0800 047 866
Other AP Countries	(65) 6375 8100

Europe & Middle East

Larope a imagic Lace	
Austria	0800 001122
Belgium	0800 58580
Finland	0800 523252
France	0805 980333
Germany	0800 6270999
Ireland	1800 832700
Israel	1 809 343051
Italy	800 599100
Luxembourg	+32 800 58580
Netherlands	0800 0233200
Russia	8800 5009286
Spain	800 000154
Sweden	0200 882255
Switzerland	0800 805353
	Opt. 1 (DE)
	Opt 2 (ED)

Opt. 1 (DE)
Opt. 2 (FR)
Opt. 3 (IT)

United Kingdom 0800 0260637

For other unlisted countries: www.keysight.com/find/contactus (BP-09-23-14)

